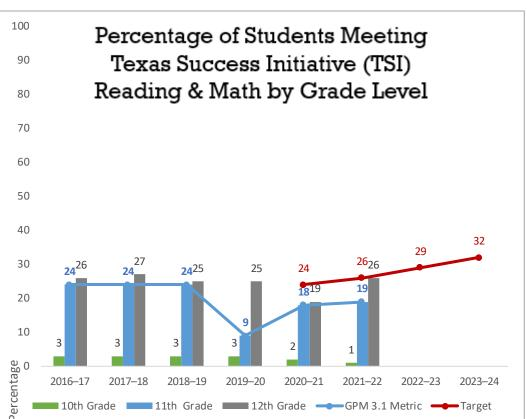
Goal Progress Measure 3.1

November 10, 2022



The percentage of students who by the end of 11th grade have demonstrated college readiness by satisfying the Texas Success Initiative (TSI) requirements via Scholastic Aptitude Test (SAT), American College Testing (ACT), or Texas Success Initiative Assessment (TSIA) will increase eight percentage points from 24 in 2019 to 32 in 2024.





Note: The 2019–2020 results does not include the 2019–2020 SAT school day due to the administration being postponed from April 2020 to October 2020.

- Summer Public Education Information Management System (PEIMS), SAT student data files, TSIA student data files, ACT student data files.
- Students must have been enrolled on the last day of the school year.
- TSI data captured through July of each year.

Superintendent's Response:

Coronavirus (COVID)-related learning loss impacted TSI readiness as it has other aspects of learning across Houston Independent School District (HISD) and Nation including a lack of grade-level academic progress. The Schools Office and the Division of College Readiness are working together to ensure teachers are equipped to integrate TSI relevant content into the classroom.

- Scholastic Aptitude Test (SAT)
 - Access to Khan Academy SAT practice.
 - "Master the Math Tuesdays" After school, virtual workshop to teach specific content skills related to SAT and the TSIA 2.0.
 - Train teachers on how to integrate SAT preparation into classroom instruction.
 - Advancing Community Engagement and Service (ACES) tutors from the University of Houston work with cohorts of students to prepare for the school-day SAT.
 - Offering SAT crosswalk training to all high school campuses.
- Texas Success Initiative Assessment (TSIA) 2.0
 - Encouraging campuses to provide test preparation.
 - TSIA 2.0 Bootcamp in the spring for seniors not yet demonstrating college or career readiness who are in a cohort advising group.
- American College Testing (ACT)
 - College Readiness Manager (embedded at each comprehensive high school) has been trained on the differences between SAT and ACT and is equipped to identify students who might perform better on ACT.

High schools have \$1.7 million in dedicated Elementary and Secondary School Emergency Relief (ESSER) money that can be used for exam preparation and administration.

The percentage of students who by the end of 11th grade have demonstrated college readiness by satisfying the Texas Success Initiative (TSI) requirements via Scholastic Aptitude Test (SAT), American College Testing (ACT), or Texas Success Initiative Assessment (TSIA) will increase eight percentage points from 24 in 2019 to 32 in 2024.

- Summer Public Education Information Management System (PEIMS), SAT student data files, TSIA student data files, ACT student data files.
- Students must have been enrolled on the last day of the school year.
- TSI data captured through July of each year.

		School Year					Houston ISD		School Year				
Houston ISD						The distoir for		2017–18	2018–19	2019–20	2020-21	2021–22	
							African	10 th	2%	3%	2%	1%	1%
		2017–18	2018–19	2019–20	2020–21	2021–22		11 th	15%	15%	5%	10%	10%
							American	12 th	18%	17%	16%	12%	16%
Students	10 th	3%	3%	3%	2%	1%	Hispanic	10 th	3%	4%	3%	2%	1%
								11 th	19%	20%	7%	14%	14%
	11 th	24%	24%	9%	18%	19%		12 th	23%	20%	21%	15%	22%
	12 th	27%	25%	25%	19%	26%	White	10 th	2%	2%	1%	1%	1%
on. Dis.								11 th	47%	45%	15%	39%	41%
	10 th	3%	3%	3%	2%	1%		12 th	53%	51%	51%	37%	49%
	11 th	18%	17%	6%	11%	12%	American Indian	10 th	10%	*	4%	3%	0%
	4 Oth	00%	400/	400/	4.00/			11 th	*	*	*	*	7%
	12 th	22%	18%	19%	13%	19%		12 th	*	*	*	*	*
ents with abilities	10 th	0%	0%	0%	0%	0%	Asian	10 th	4%	6%	3%	3%	5%
	11 th	2%	1%	1%	4%	5%		11 th	69%	68%	32%	64%	66%
	11**	∠70	1 70	1 70	4 %	3%		12 th	72%	69%	73%	64%	72%
	12 th	1%	2%	1%	4%	4%		10 th	*	*	*	*	*
ELs**	10 th	1%	1%	1%	1%	1%	Pacific Islander	11 th	*	*	*	*	*
	10	1 70	1 70	1 70	1 70	1 70		12 th	*	*	*	*	*
	11 th	4%	5%	2%	7%	14%	Two or More	10 th	3%	1%	1%	0%	1%
	12 th	4%	4%	6%	8%	21%		11 th	50%	38%	10%	26%	38%
		ults does not						12 th	53%	54%	41%	30%	42%

Note: The 2019–2020 results does not include the 2019–2020 SAT school day due to the administration being postponed from April 2020 to October 2020.

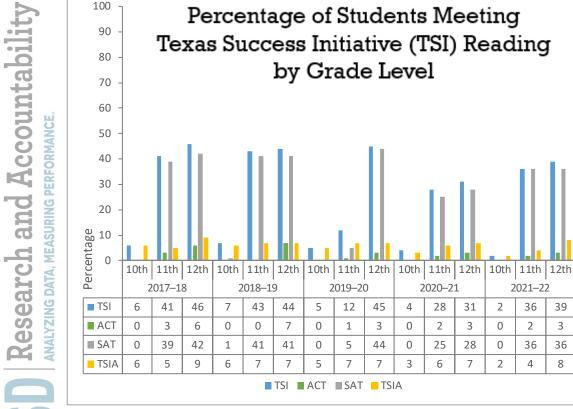
*<25 graduates; **Includes Current and Monitored

All St

Eco

Stude Disa

The percentage of students who by the end of 11th grade have demonstrated college readiness by satisfying the Texas Success Initiative (TSI) requirements via Scholastic Aptitude Test (SAT), American College Testing (ACT), or Texas Success Initiative Assessment (TSIA) will increase eight percentage points from 24 in 2019 to 32 in 2024.



Note: The 2019–2020 results does not include the 2019–2020 SAT school day due to the administration being postponed from April 2020 to October 2020.

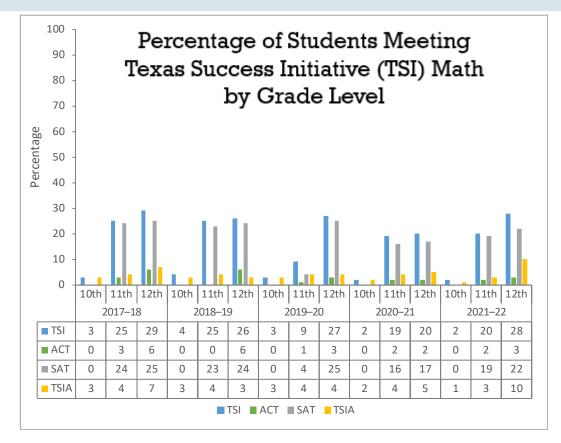
39

3

36

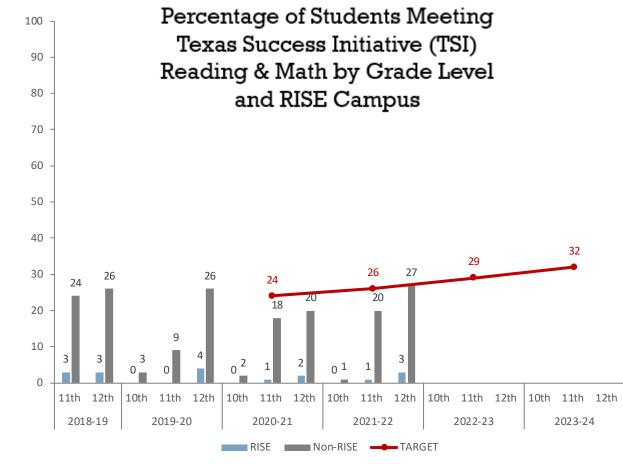
8

- Summer Public Education Information Management System (PEIMS), SAT student data files, TSIA student data files, ACT student data files.
- Students must have been enrolled on the last day of the school year. •
- TSI data captured through July of each year.



Goal 3.1, November 2022 Scholastic Aptitude Test (SAT), American College Testing (ACT), Texas Success Initiative Assessment (TSIA)	Did Not Meet
The percentage of students who by the end of 11th grade have demonstrated college readiness by satisfying the Texas Success Initiative (TSI) requirements via Scholastic Aptitude Test (SAT), American College Testing (ACT), or Texas Success Initiative Assessment (TSIA) will increase eight percentage points from 24 in 2019 to 32 in 2024.	 Summer Public Education Information Management System (PEIMS), SAT student data files, TSIA student data files, ACT student data files. Students must have been enrolled on the last day of the school year. TSI data captured through July of each year.

Note: The 2019–2020 results does not include the 2019–2020 SAT school day due to the administration being postponed from April 2020 to October 2020.



The percentage of students who by the end of 11th grade have demonstrated college readiness by satisfying the Texas Success Initiative (TSI) requirements via Scholastic Aptitude Test (SAT), American College Testing (ACT), or Texas Success Initiative Assessment (TSIA) will increase eight percentage points from 24 in 2019 to 32 in 2024.

- Summer Public Education Information Management System (PEIMS), SAT student data files, TSIA student data files, ACT student data files.
- Students must have been enrolled on the last day of the school year.
- TSI data captured through July of each year.

Accountability	FORMANCE.
n and A	EASURING PER
lesearch	IALYZING DATA, M
R	A

Assessment Partie	2017–18	2018–19	2019–20	2020–21	2021–22	
	Total Students Participating	13,024	13,012	13,033	13,705	12,339
10th Grade	ACT	0%	0%	0%	0%	0%
th 0	SAT	2%	2%	0%	0%	4%
10	TSIA Reading	9%	9%	8%	7%	5%
	TSIA Math	5%	5%	4%	4%	3%
de de	Total Students Participating	11,240	11,096	11,458	11,687	11,135
Gra	ACT	6%	0%	2%	3%	3%
11th Grade	SAT	85%	85%	6%	48%	78%
7	TSIA Reading	6%	11%	9%	11%	8%
	TSIA Math	5%	6%	6%	7%	7%
	Total Students					
de	Participating	11,673	11,719	11,830	12,163	11,713
Gra	ACT	15%	14%	6%	4%	5 %
12th Grade	SAT	81%	80%	83%	57%	74 %
12	TSIA Reading	22%	16%	12%	10%	24%
	TSIA Math	13%	5%	6%	8%	26 %

Note: The 2019–2020 results does not include the 2019–2020 SAT school day due to the administration being postponed from April 2020 to October 2020.

HOUSTON INDEPENDENT SCHOOL DISTRICT

Thank you

